Intro to title

How to find a story from keep.eu data: a real-life

Case Elisa Bertieri | Interact | 25.02.2025



Co-funded by the European Union

The starting point

Article on Interreg.eu	Data from keep.eu: 15 hubs of intense cooperation
Top 5 hubs for number of projects	As listed in the Interreg.eu article (11.4.2024)
Do they fit together?	Partially -> cooperation frameworks and strategies -> EUSBSR

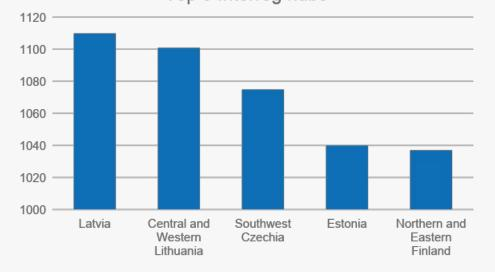


Top 5 hubs

Can they be grouped?

- Latvia
- Central and Western Lithuania
- Southwest Czechia
- Estonia
- Northern and Eastern Finland





'Data source keep.eu 09.04.2024

3

The new search: keep.eu <u>statistic</u> <u>section</u>


Keep.eu	Statistic section + entering the NUTS2 of the geographies in question					
EUSBSR framework	4 geographies					
3 major themes	SME and Entrepreneurship, Cultural heritage and Tourism.					



The 4 hubs in numbers

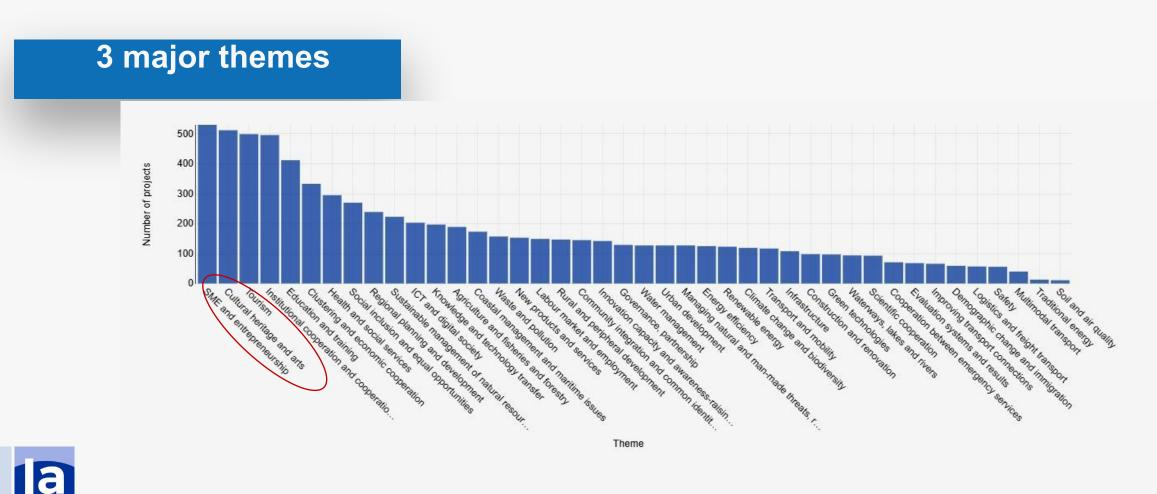
Number of projects

- Latvia -> 1,290
- Central and Western Lithuania -> 1,231
- Estonia -> 1,176
- Northern and Eastern Finland -> 1,113





Insights from keep.eu



Looking at the projects: keep.eu projects and documents section

1st filter	Projects with partners from countries/regions
2nd filter	Thematic focus -> working specific thematic fields
Result	732 projects



The three most popular themes

Number of Projects

Search results: Projects and their documents

Click on any entry below to get to the full data on a project and its partners, or export the table below to Excel and get aggregated data on all projects, partners and calls.

Export all project data from your search results to Excel 🔀 Export list of all documents and their links from	your search results to Excel
Download map image D https://keep.eu/projects/?hide-sidebar=true#seal How to shorten the URLs?	
Summary of search results 732 projects 1 121 documents 2 289 partners 3 047 partnerships 49 programmes This summary reflects the data available in keep.eu. To understand how representative keep.eu is, please refer to Representativeness.	732
Summary of search options (2) A	projects
Lead partner Pohjois- ja Itä-Suomi Lead partner [EE00] Eesti Lead partner [LV00] Latvija Lead partner [LT02] Vidurio ir vakarų Lie Selected thematic focus Filters:	
Cultural heritage and arts SME and entrepreneurship Tourism	

Narrowing the search down to project topics

Al assistent

- Keep.eu Excel export -> focus on descriptions and SOs.
- Running the projects through an AI assistant to understand what kind of projects are implemented in each theme.



SME and Enterpreneurship

Under this theme

- Exploring regulatory processes and opportunities in new markets for the life science clusters in the Medtech and HealthTech,
- Digital tools e.g. AI-based technologies and cybersecurity solutions + collaboration between academia and SMEs.

Cultural Heritage

Under this theme

- Preserving and promoting UNESCO-recognized cultural heritage sites and events.
- Initiatives that support local artisans by providing training and creating platforms for showcasing and selling their crafts, thus preserving traditional skills and promoting cultural heritage.
- Development of cultural routes that connect historical and cultural sites across borders.

Tourism

Under this theme

- Making nature tourism sites accessible to all,
- Development of military heritage tourism products that include tours of historical military sites, creation of interactive exhibitions, and promotion of these sites through joint marketing efforts,
- Development of birdwatching trails and sensory gardens that attract nature enthusiasts and promote sustainable tourism practices.

Choosing a focus -> cultural Heritage

Keyword -> Unesco

Search results: Projects and their documents

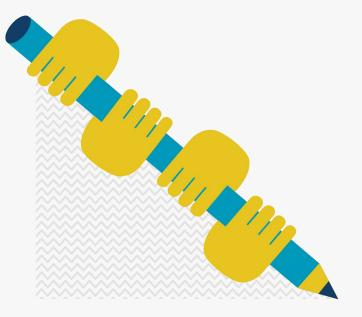
Click on any entry below to get to the full data on a project and its partners, or export the table below to Excel and get aggregated data on all projects, partners and calls.

x Export all project data from your search results to Excel x Export list of all documents and their links from y	your search results to Excel
Download map image DCopy page URL	
Summary of search results 8 projects 57 documents 44 partners 44 partnerships 8 programmes This summary reflects the data available in keep.eu. To understand how representative keep.eu is, please refer to Representativeness.	8
Summary of search options (3) Selected project keywords field Filters:	projects
Selected funding Filters: Lead partner [EE00] Eesti Lead partner [LV00] Latvija Selected thematic focus Filters: Cultural heritage and arts SME and entrepreneurship Tourism	

Are there any connections among the UNESCO sites?

Reading the descriptions

2 Projects developing the Struve Arc



Narrowing the question

Keyword change	From UNESCO to STRUVE
Same thematic filter	• Cultural Heritage and Arts
3 Projects	 Struve Maailmanperintö Struven ketjun pohjoiset osat
0 0 - 0 - 0 - 0 - 0 - 0 - 0 - 0 - 0	Struven ketju Pohjoinen, esiselvitys

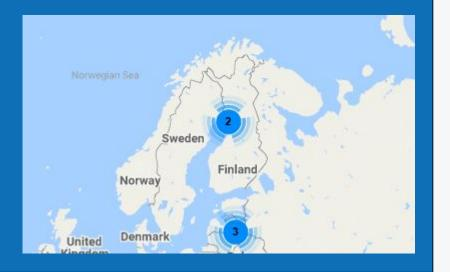


Interreg cooperation along the Struve Arc

3 projects, 2 programmes

. 2014 - 2020 INTERREG V-A Sweden -**Finland - Norway (Nord)**

. 2014 - 2020 INTERREG V-A Latvia -Lithuania






Don't KEEP your stories for yourself

Data visualization on Social Media

Rosa Escamilla | Interact | 25.02.2025



Co-funded by the European Union



Visual elements such as charts and infographics enhance the interpretation of information and increases user engagement on social media platforms.

ResearchGate



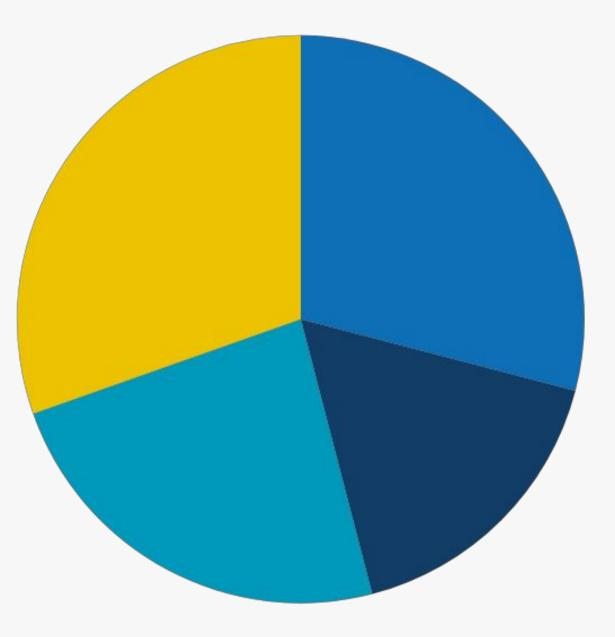


Infographics can improve engagement on Twitter by up to 150%.

Sprout Social

19

And what if we leverage our resources for that?





20 000

62 606

201

Keep.eu - extraction of graphs						
About keep.eu FAQ Languages Ne	ws and updates				Contact Login Register	
Linterreg Co-funded by the European Union		Projects and documents Prog	rammes Partners Countries	and regions <u>Statistics</u> Repre	sentativeness Calls for projects	
Home / Statistics Statistics	Here	we can extra	ct the figures	we need		
Get the exact fig	jures that you ne	ed			•••	
and charts, and the underlyin	a keep.eu is converted into number og raw data, are meant to be tailor age (select your option from the t	ed to your needs. Use the filters	on the left to get the exact inform	nation that you need. Then expor		
Filters	Programmes 📑 :	Projects	Partnerships 📑 🗄	Themes 📑 :	Budget 💿 :	
Programming	325 with projects in keep.eu	28,899	134,595	42 out of 42	11,981,418,484.57 (€) for 2014 - 2020	
periods Overall figures Figures per population and area Cooperation among countries and regions Other interesting changes						

Keep.eu - extraction of graphs

We look for the filters. For example, we can go to the programmes filter and select ours (individual by programming period).

8: Types of programme TYPES OF PROGRAMME Type or Select [Typ Programmes PROGRAMMES Type or Select [Proc -6 : Themes THEMES Type or Select [The " Thematic Objectives

You can export the chart to CSV to get a hold of the figures or save the image for your use. Use the filters on the left to get the figures adjusted to your interest. The use of the following filters will result in an 'incompatible' warning since the data is not part of the underlying dataset used to build the chart: Programming period (if any other than "2014-2020").

The keep.eu main database updates the Statistics data once a day, after business hours in Europe (all time zones). To understand how representative the data in keep.eu is versus the actual project figures, please refer to keep.eu/representativeness. To learn more about any concept used in this table, please refer to keep.eu/faq.

	Number of Projects	Number of Partnerships	Number of Programmes	Number of Themes	Aggregated Partnership Budgets (€)
NUTS 0 👙	\$	\$	\$	÷	\$
[BLR] - Belarus	101	133	2	24	57.9M
[CA] - Canada	11	11	1	12	1.03M
[CH] - Switzerland	140	280	6	39	50.8M
[CY] - Cyprus	156	233	6	37	60.4M
[CZ] - Czech Republic	561	857	7	41	251M
[DE] - Germany	1.44k	3.65k	22	42	956M
[DK] - Denmark	299	600	8	41	149M
[EE] - Estonia	412	720	7	40	120M •

Number of programmes, projects, partnerships, themes and aggregated partner budgets per NUTS2 region, 2014-2020

All the figures on this table concern the 2014-2020 programming period only (the number of programmes includes only those programmes with project data in keep.eu). The budgets per regions and countries are the sum of the budgets of the partners of those regions and countries in each of the projects that they take part.

Please note that any project and programme repeats at least in two different countries, as we are exclusively dealing with international programmes, hence please do not sum up the number of projects and programmes to obtain their European total, instead visit page Representativeness.

You can export the chart to CSV to get a hold of the figures or save the image for your use. Use the filters on the left to get the figures adjusted to your interest. The use of the following filters will result in an 'Incompatible' warning since the data is not part of the underlying dataset used to build the chart: Programming period (if any other than "2014-2020").

The keep.eu main database updates the Statistics data once a day, after business hours in Europe (all time zones). To understand how representative the data in keep.eu is versus the actual project figures, please refer to keep.eu/representativeness. To learn more about any concept used in this table, please refer to keep.eu/faq.

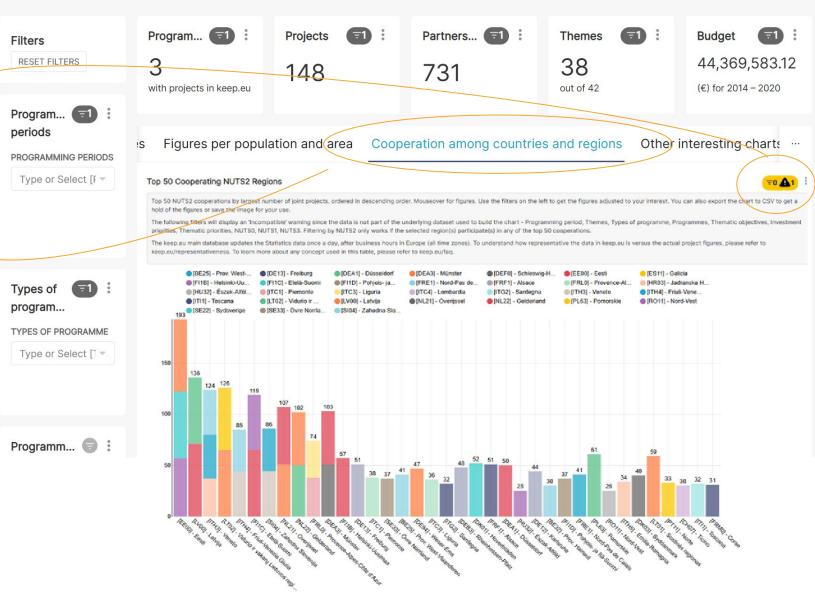
	Number of	Number of	Number of	Number of	Aggregated Partnership
NUTS 2 🖨	Proiects 🖨	Partnerships	Programmes 🖨	Themes 🖨	Budaets (€) ⇒

Keep.eu - extraction of graphs

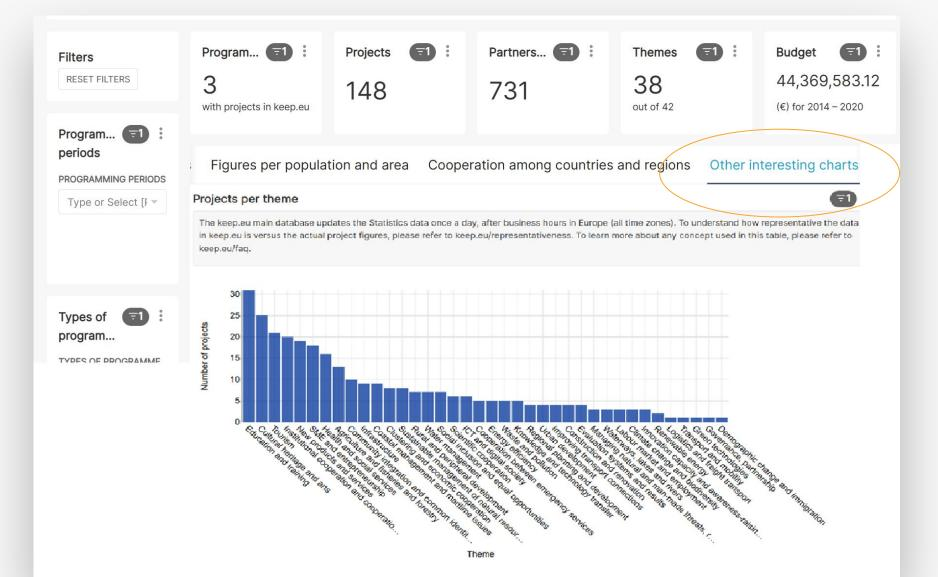
With the results at hand, you

can

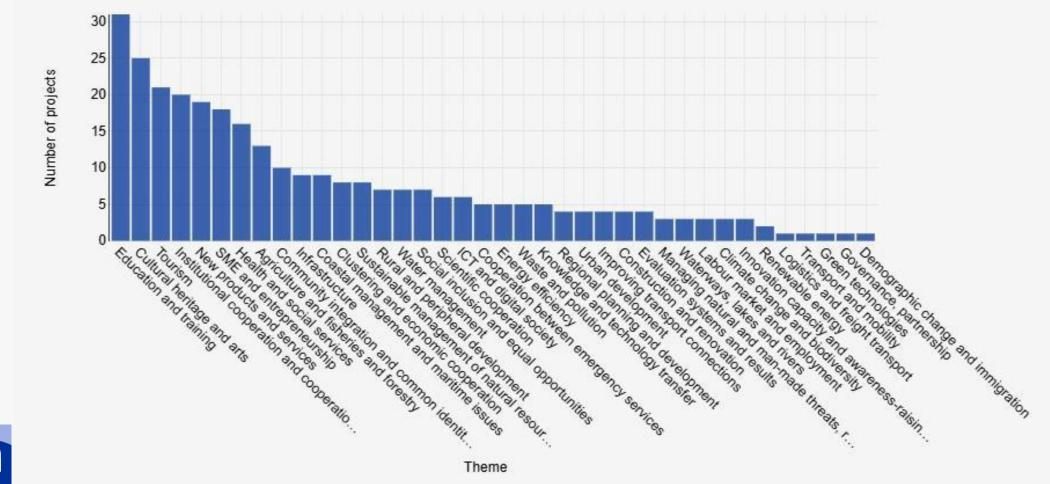
- download all the infographics
- Explore the different sections and charts.



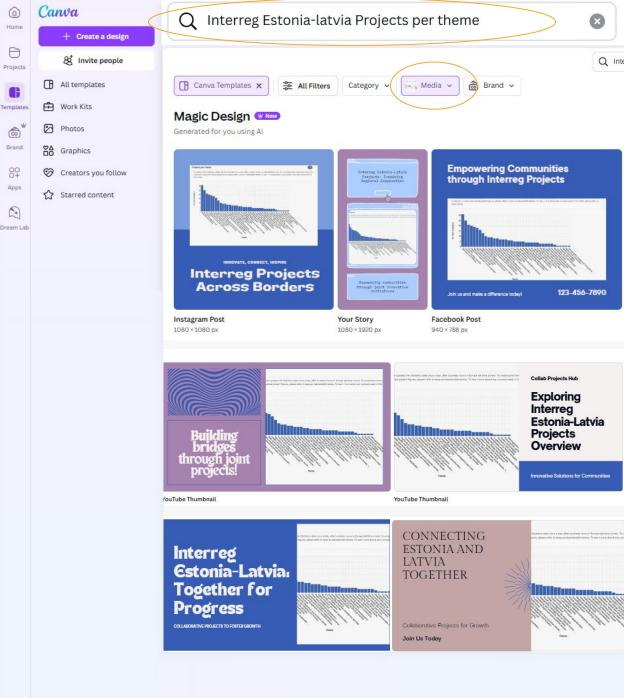
Keep.eu - extraction of graphs



Projects per theme... And how do we quickly translate this into a social media post?



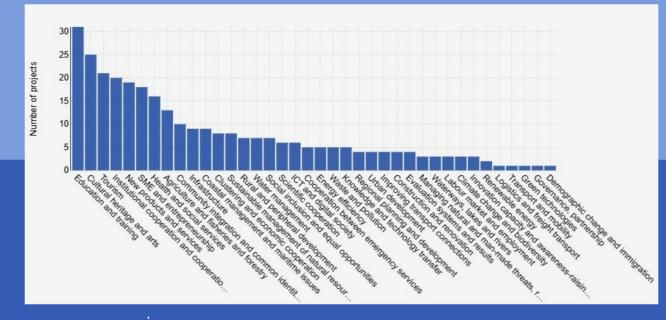
Magic Design Canva



A source of inspiration to create your final product

148 Interreg projects in the last 18 years | Estonia-Latvia

WHICH THEMES MADE THE BIGGEST IMPACT?





Education & training



Cultural heritage & arts



Tourism





148 projects have fostered cross-border cooperation between Estonia and Latvia for the past 18 years! The chart says it all - #Interreg projects from Estonia-Latvia Programme have tackled a wide range of themes in both countries. Among them, some stand out:

- Education & training leads the way
- Followed by cultural heritage & arts
- And tourism

Want to explore them all? Check out the full list here 👉

148 Interreg projects in the last 18 years Estonia-Latvia

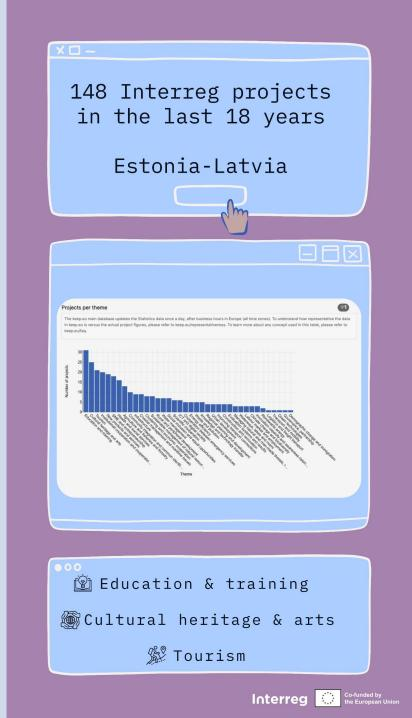
WHICH THEMES MADE THE BIGGEST IMPACT?





Interreg Co-funded to

A source of inspiration to create your final product



And if you already have that data (or similar) at your disposal, make use of free AI tools

Chart and interactive dashboard generator.Al suggests suitable visualizations based on your data. Free version with limited options.

DatawrapperCreates interactive charts and maps.AI optimizes data
presentation.Export in PNG, SVG, and HTML.

Canva Offers templates for bar, line, pie charts, etc.Al suggests designs and improvements.

Visme

Grouping the hubs Intense cooperation in the Baltic Sea Region

4 hubs of cooperation

Central and Western Lithuania

- Projects: 1,231
- Partnerships: 1,895

Northern and Eastern Finland


- Projects: 1,113
- Partnerships: 1,778

Estonia

- Projects: 1,176
- Partnerships: 2,088

Latvia

- Projects: 1,290
- Partnerships: 2,563



Cooperation summed together

- Projects: 3,517
- Partnerships: 8,324

AI designer in Visme: flyers and one-pagers

Interreg Cooperation Hub in the Baltic Sea

The cooperation has led to significant outcomes in regional

development, with thousands of projects and partnerships

Number of projects completed

Active partnerships facilitating

Co-funded by

the European Union

across the four hubs

regional cooperation



established across the hubs.

Impact Analysis

3,517

8,324

Interreg

Key Statistics





la

Cooperation works

All materials will be available on:

Interact connections / MC community

