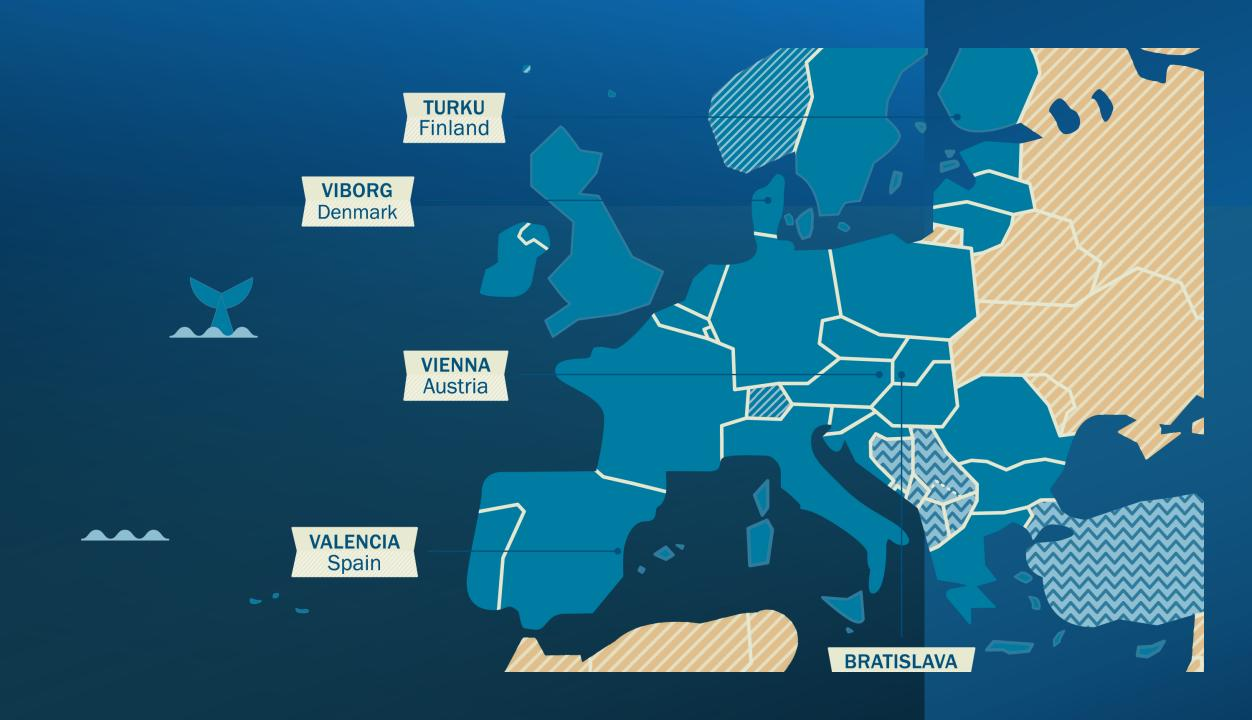
Interreg Smarter Europe (PO1) Network Meeting

Online, 29.01.2025







Agenda

01	02	03	04	05
Welcome remarks	Setting the Stage: PO1 and its Implementation Across Interreg	Voices from the Smarter Europe community	Communicating smarter	Next steps and draft agenda for 2025





Welcome remarks

Blagovestka RIISER Egle SPUDULYTE

Transmission of data 2025

- Deadline for transmission January 31 2025
- 45 out of 86 Interreg programmes have submitted data through SFC by 28/1 2025

	_				•							***
TOD Cycle	Policy Objective Name	Specific Objective Name	Fund	EU Amount	Total Amount	EU Eligible Costs Decided (selected estimated)	Total Eligible Cost of Selected Operations (EUR)	d Expenditure	Total spend (Eligible Expenditure Declared)	Number Of Operations	% Total cost selected	% Total cost spending
202412	PO1 Smarter Europe	RSO1.1 Enhancing research and innovation	Interreg Funds	1.106.849.846	1.566.624.846	6 588.057.628	8 863.075.159	9 42.169.124	66.075.672	536	6 55,1	1 4,2
		RSO1.2 Reaping the benefits of digitisation	Interreg Funds	116.917.919	158.816.765	5 38.402.192	2 51.367.407	2.153.300	2.976.840	62	2 32,3	1,9
		RSO1.3 Growth and competitiveness of SMEs	Interreg Funds	429.011.299	583.258.449	9 163.467.913	3 233.450.151	8.741.007	13.109.976	161	1 40,0	2,2
		RSO1.4 Skills for smart specialisation and transition	Interreg Funds	217.911.886	298.304.299	9 111.559.207	7 153.541.526	16.436.125	22.362.422	88	8 51,5	7,5
		RSO1.5 Digital connectivity	Interreg Funds	2.240.557	2.635.949	م ا	J /	0 0	0	ſ	0,0	0,0
	PO1 Smarter Europe			1.872.931.508	2.609.640.310	901.486.940	0 1.301.434.243	69.499.556	104.524.910	847	7 49,9	4,0

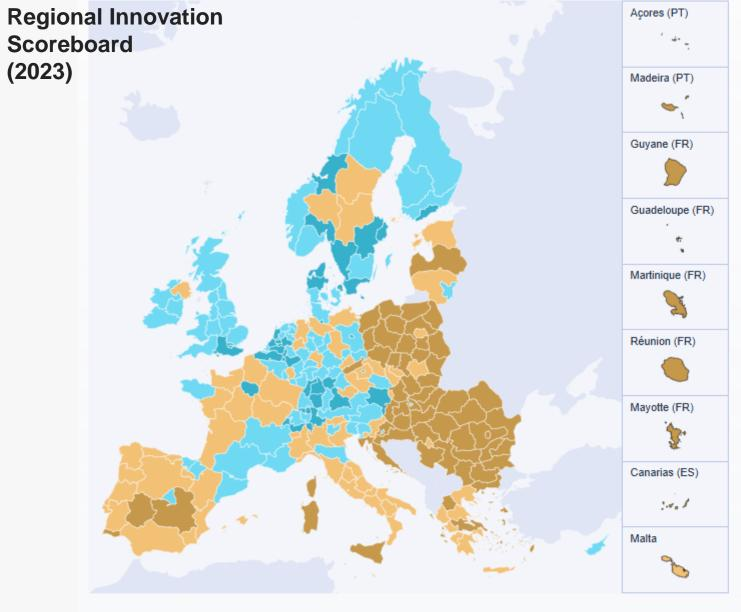


Interreg Smarter Europe (PO1) Network Meeting

Setting the Stage: PO1 and its implementation across Interreg

Valeria Cibrario | 29.01.2025





Administrative boundaries: © EuroGeographics © UN–FAO © Turkstat

The boundaries and names shown and the designations used on this map do not imply official endorsement or acceptance by the European
Union.

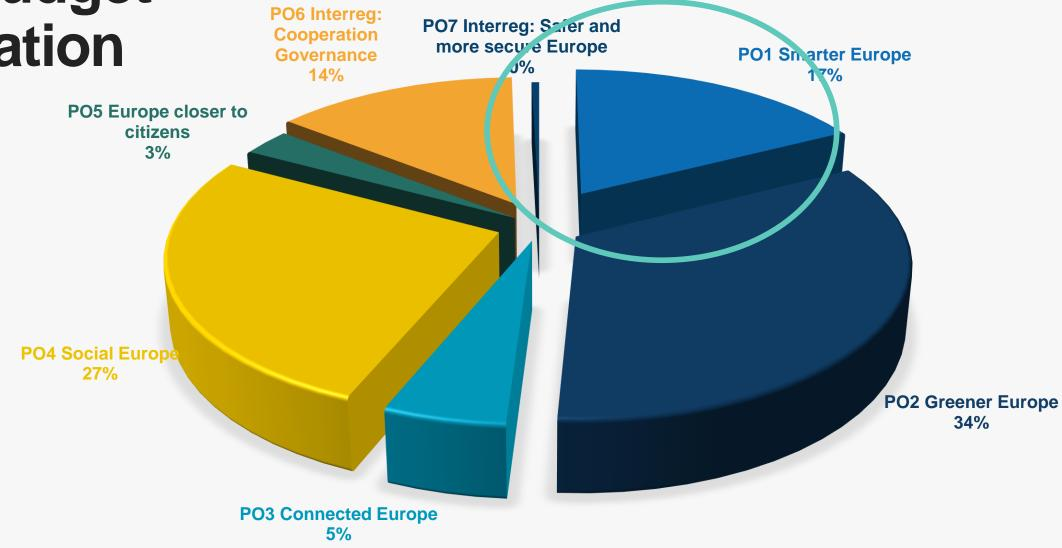
Innovation Leaders	1 - 18 of 36 〈 >
+ Hovedstaden	169.5 4 10.7
Etelä-Suomi	165.0 4 18.0
Oberbayern	164.3 4 15.5
Stockholm	162.4 4 8.1
Berlin	160.0 4 8.6
Zürich	155.6 ▼ 6.9
Karlsruhe	154.5 4 8.0
Midtjylland	152.7 ▲ 17.3
Ticino	150.7 ▲ 20.4
P Västsverige	150.2 ▲ 14.9
♦ Nordwestschweiz	148.8 ▼ 3.8
Noord-Holland	148.7 🔺 7.9
Hamburg	148.1 ▲ 19.4
Sydsverige	147.5 4 7.0
Utrecht	145.3 4 4.5
London	142.2 4 5.5
Zuid-Holland	142.2 4 7.5
Ostschweiz	141.9 4 6.5

Strong Innovators

Moderate Innovators

Emerging Innovators

EU Budget allocation allocation





A Smarter Europe

Art 5 (a) of **REGULATION (EU) 2021/1060** establishes Policy Objective 1



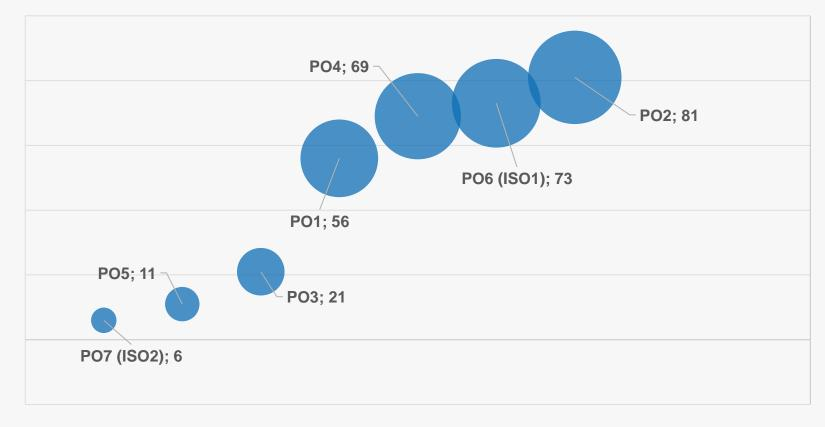
"a more competitive and smarter
Europe by promoting innovative and smart economic transformation and regional ICT connectivity"



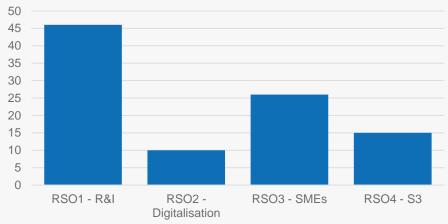
Programmes

56 programmes included PO1 as their policy objective.

Number of programmes



Specific Objectives



Selected RSO by PO1 programmes

RSO1.1
Enhancing
research and
innovation

59%

RSO1.2 Reaping the benefits of digitisation

60/0

RSO1.3
Growth and
competitiveness
of SMEs

23%

RSO1.4
Skills for smart
specialisation and
transition

12%

Budget allocation



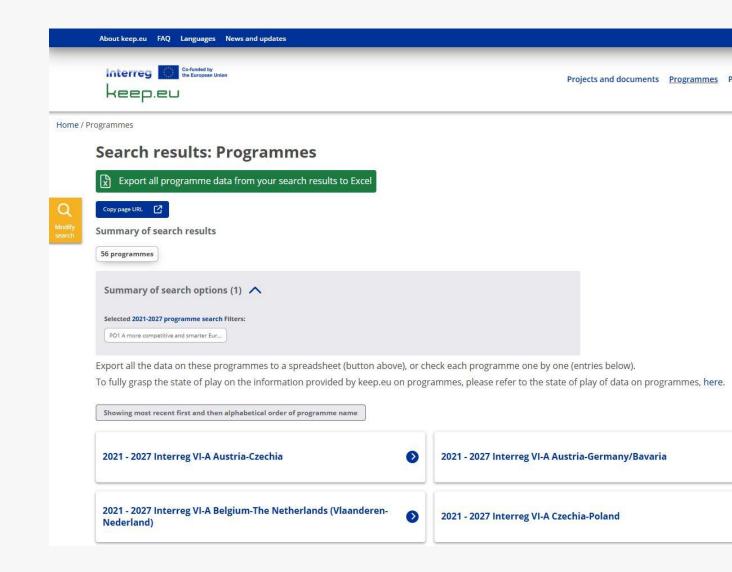
Countries

56 programmes included PO1 as their policy objective.

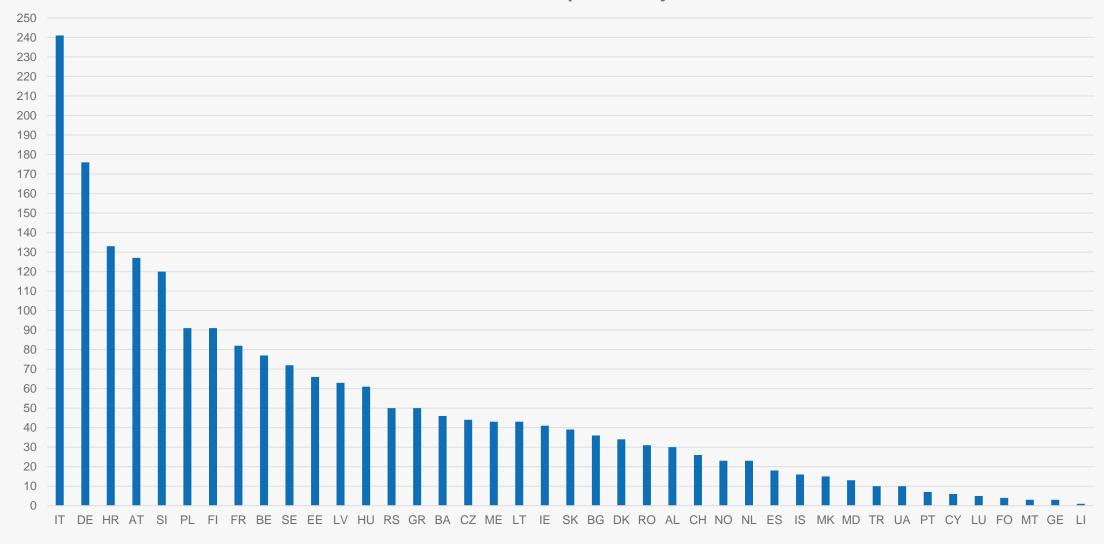


Programmes

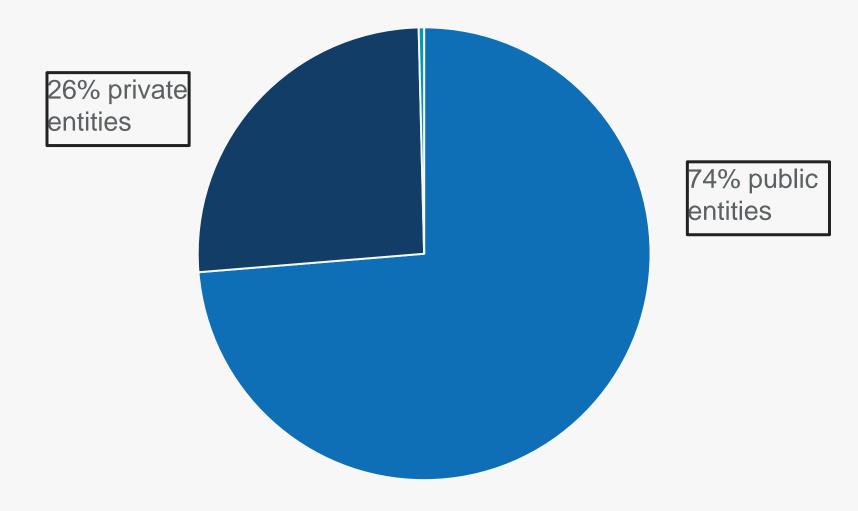
56 programmes included PO1 as their policy objective.



Beneficiaries per country

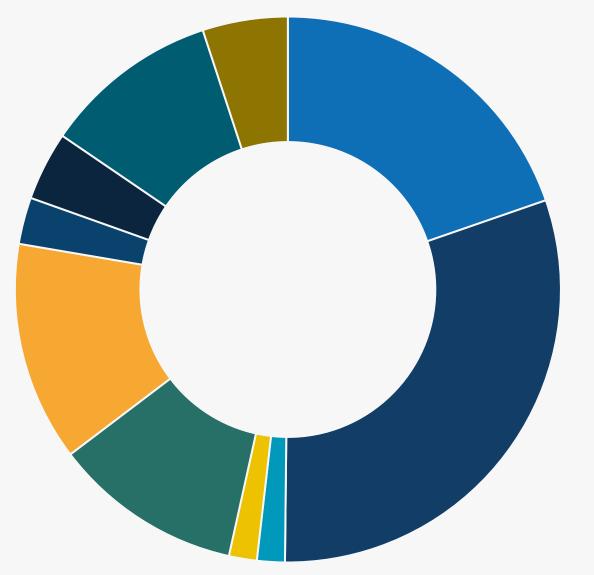


Beneficiaries (public vs private)





Types of Project Beneficiaries (Applicants and Partners)



- Business support organisation
- Education, research and training organisations
- Hospitals and medical centres
- Infrastructure and (public) service provider
- Interest groups including NGOs
- Local/regional public authority
- National public authority
- Other (incl, EGTCs, International ORgs and cross-border legal bodies)
- Private companies (SMEs and larger entreprises)
- Sectoral agency

Keep.eu

Rafael Agostinho | Interact



Voices from the Smarter Europe community



Why do we offer you a thematic community?

- Harmonisation and simplification of programme implementation
- Capitalisation of results
- A safe space to share challenges, learn from and support each other
- Opportunity to receive targeted services
- Opportunity to network, collaborate and work smarter and better



Let's get to know each other better

JS/MA officers

From 21 Interreg programmes (16 countries)

Over 2/3 of you

Proposal evaluation Project Monitoring

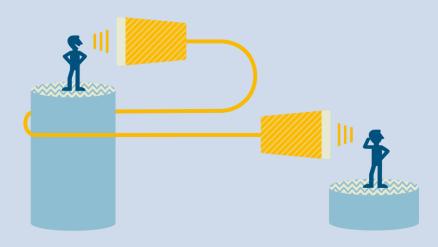
1 out of 6 of you

Communication and Capitalisation



It's your turn!

- Femke, Interreg North Sea Programme
- Ana, Interreg NEXT Black Sea Basin
- The floor is open...



It's your turn, for real!





Code for slido.com 1146962



(2)

What do you expect from an Interreg thematic community? (one word)







What PO1's specific objectives do you invest more time and resources in as a programme?

Research & Innovation - 12 votes



Digitalisation - 4 votes



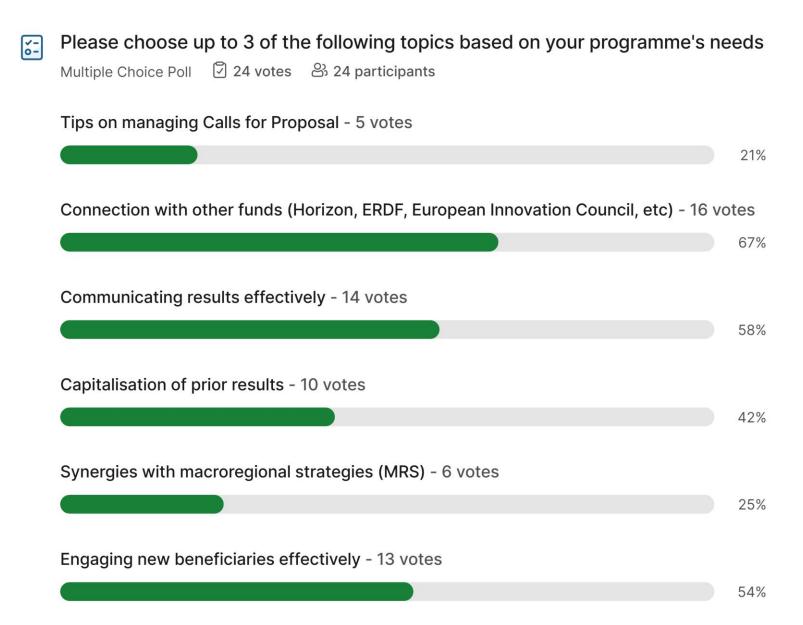
Growth and competitiveness of SMEs - 4 votes



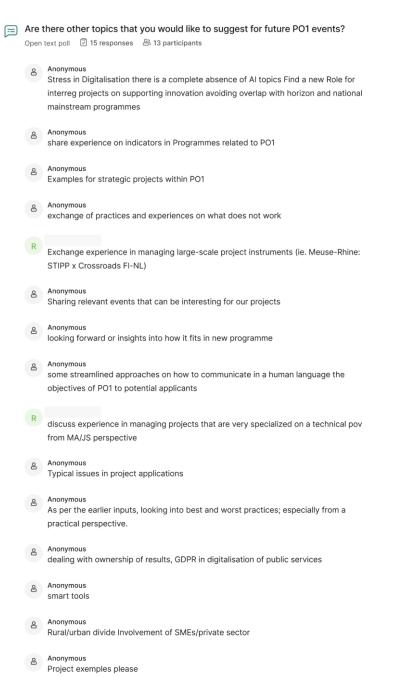
Smart Specialisation - 2 votes

9%











Communicating smarter

Rosa Escamilla Torregrosa | Interact



Next steps for the thematic community



Workplan 2025

2	29 January	27-28 March	28 or 29 May	Week 39 (Sep)	Nov/early Dec
r	1st online meeting – kick off		2nd online event	3rd online event	4th online event
		R&I workshop and study visit			

Interact Academy Certified trainings 2025



	January	February	March	April	May
In-person	Interreg evaluation practitioners		Interreg project management	Strategic approaches to Interreg programme management	Interreg project assessment, monitoring and verification
training					Fundamentals of programme communication
		Interreg for beginners	SCOs foundations		Interreg programme introduction
Entirely Online			Interreg Management verifications		



With your participation, this community can become a beacon of light



Cooperation works

All materials will be available on: interact.eu

